

DATASHEET

5mm Semi-Lens Silicon PIN Photodiode PD333-3B/L4

Features

- · Fast response times
- · High photo sensitivity
- Small junction capacitance
- Pb free
- The product itself will remain within RoHS compliant version.
- Compliance with EU REACH



Description

 PD333-3B/L4 is a high speed and sensitive PIN photodiode in a cylindrical side view plastic package. The epoxy package itself is an IR filter, spectrally matched to IR emitter.

Applications

- High speed photo detector
- Camera
- Optoelectronic switch
- VCRs, Video camera

Device Selection Guide

LED Part No.	Chip	Lens Color	
LED Fart No.	Material		
PD333-3B/L4	Silicon	Black	



Absolute Maximum Ratings (Ta=25°C)

Parameter	Symbol	Rating	Units
Reverse Voltage	V_R	32	V
Power Dissipation	Pd	150	mW
Lead Soldering Temperature	Tsol	260	$^{\circ}\mathbb{C}$
Operating Temperature	Topr	-40 ~ +85	$^{\circ}\!\mathbb{C}$
Storage Temperature	Tstg	-40 ~ +100	$^{\circ}\!\mathbb{C}$

Notes: *1:Soldering time ≤ 5 seconds.

Electro-Optical Characteristics (Ta=25°C)

Parameter	Symbol	Condition	Min.	Тур.	Max.	Units
Rang of Spectral Bandwidth	λ 0.5		840		1100	nm
Wavelength of Peak Sensitivity	λ _p			940		nm
Open-Circuit Voltage	V _{OC}	Ee=5m W/cm ² λ p=940nm		0.42		V
Short- Circuit Current	I_{SC}	Ee=1m W/cm ² λ p=940nm	[10		
Reverse Light Current	I _L	Ee=1m W/cm ² λ p=940nm V_R =5V	5.0	12		μΑ
Dark Current	Id	Ee=0m W/cm ² V _R =10V			10	nA
Reverse Breakdown	BV_R	Ee=0m W/cm ² I _R =100µ A	32	170		V
Total Capacitance	Ct	$Ee=0m W/cm^2$ $V_R=5V$ $f=1MHZ$		5		pF

Note:

Tolerance of Luminous Intensity: ±10% Tolerance of Dominant Wavelength: ±1nm Tolerance of Forward Voltage: ±0.1V



Typical Electro-Optical Characteristics Curves

Fig.1 Power Dissipation vs.



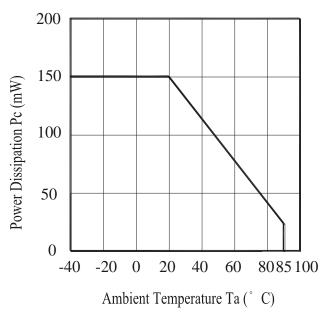


Fig.3 Dark Current vs.

Ambient Temperature

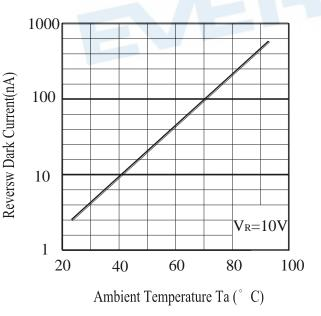
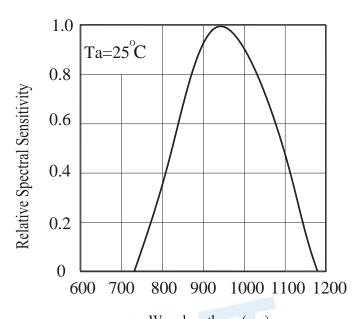
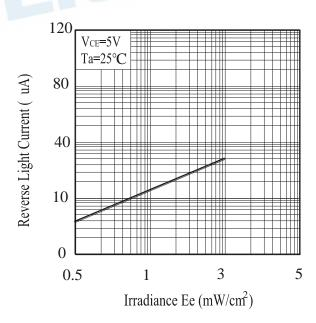


Fig.2 Spectral Sensitivity



Wavelength λ (nm) Fig. 4 Reverse Light Current vs.

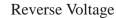
Ee





Typical Electro-Optical Characteristics Curves

Fig.5 Terminal Capacitance vs.



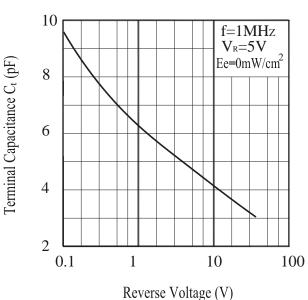
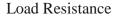
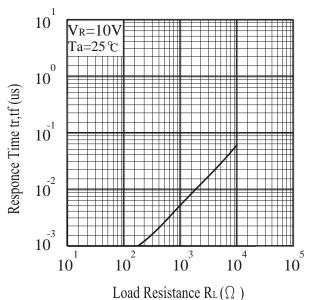


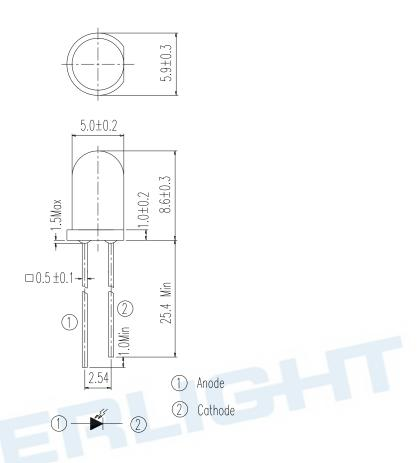
Fig.6 Response Time vs.







Package Dimensions



Notes: 1.All dimensions are in millimeters

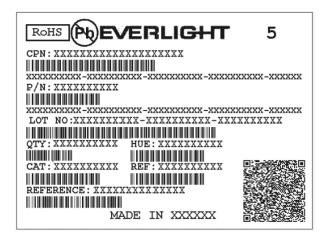
2.Tolerances unless dimensions ±0.25mm



Packing Quantity Specification

1.500PCS/1Bag , 5Bags/1Box 2.10Boxes/1Carton

Label Form Specification



CPN: Customer's Production Number

P/N : Production Number QTY: Packing Quantity

CAT: Ranks

HUE: Peak Wavelength

REF: Reference

LOT No: Lot Number

X: Month

Reference: Identify Label Number

DISCLAIMER

- 1. EVERLIGHT reserves the right(s) on the adjustment of product material mix for the specification.
- 2. The product meets EVERLIGHT published specification for a period of twelve (12) months from date of shipment.
- 3. The graphs shown in this datasheet are representing typical data only and do not show guaranteed values.
- 4. When using this product, please observe the absolute maximum ratings and the instructions for using outlined in these specification sheets. EVERLIGHT assumes no responsibility for any damage resulting from the use of the product which does not comply with the absolute maximum ratings and the instructions included in these specification sheets.
- 5. These specification sheets include materials protected under copyright of EVERLIGHT. Reproduction in any form is prohibited without obtaining EVERLIGHT's prior consent.
- 6. This product is not intended to be used for military, aircraft, automotive, medical, life sustaining or life saving applications or any other application which can result in human injury or death. Please contact authorized Everlight sales agent for special application request.